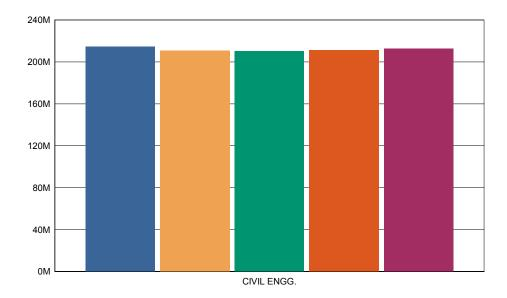
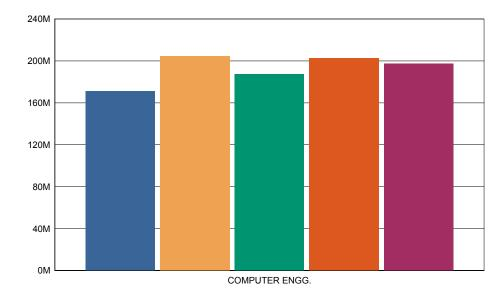


Branch Name :-		CIVIL ENGG.	Year :-	· All	
Academic Year :-		2015-16	Semester :- Second		
Feedback t	aken on :-	11/02/2016			
Sr No.	Question	S	<u>Marks</u>	Out of	Percent %
1.	College Tr	ansport facility	1966	8420	23.35
2.	Library facility		1931	8420	22.93
3.	Canteen facility		1924	8420	22.85
4.	Office (St	udent Section)	1935	8420	22.98
5.	Office (Ad	ccount Section)	1948	8420	23.14



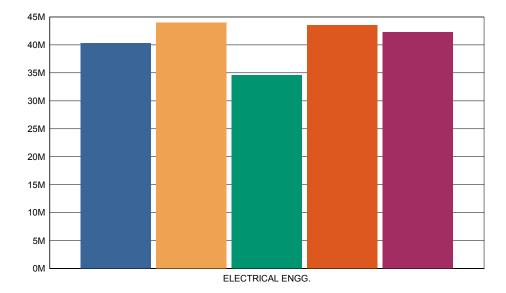


Branch Name :- Academic Year :-		COMPUTER ENGG. 2015-16	Year :- Semest		ıd
Feedback taken on :-		11/02/2016			
Sr No.	Questions	8	<u>Marks</u>	Out of	Percent %
1.	1. College Transport facility		1568	2550	61.49
2.	Library facility		1871	2550	73.37
3.	Canteen facility		1716	2550	67.29
4.	Office (Student Section)		1854	2550	72.71
5.	Office (Account Section)		1806	2550	70.82



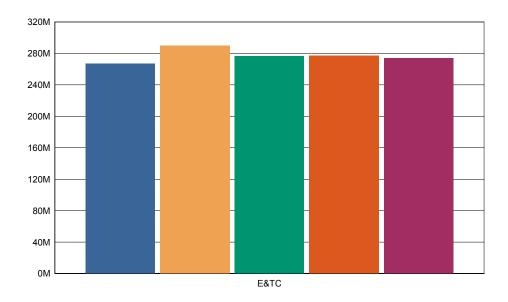


Branch Name :- Academic Year :-		ELECTRICAL ENGG. 2015-16	Year :- All Semester :- Second		
Feedback taken on :-		11/02/2016			
Sr No.	Questions	8	<u>Marks</u>	Out of	Percent %
1.	College Tr	ansport facility	369	515	71.65
2.	2. Library facility		403	515	78.25
3.	Canteen facility		317	515	61.55
4.	Office (Student Section)		399	515	77.48
5.	Office (Ad	ccount Section)	387	515	75.15



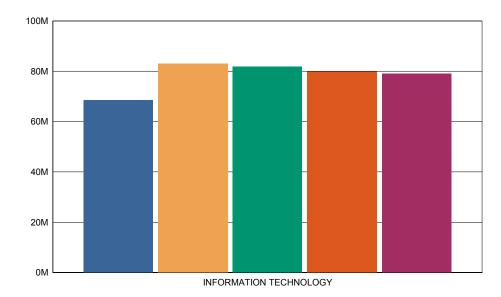


Branch Name :-		E&TC		Year :	- All	
Academic Year :-		2015-16		Semester :- Second		
Feedback t	aken on :-	11/02/2016				
Sr No.	Questions	S		<u>Marks</u>	Out of	Percent %
1.	College Tr	ansport facility		2444	3325	73.50
2.	Library facility		2653	3325	79.79	
3.	Canteen fa	acility		2532	3325	76.15
4.	Office (St	udent Section)		2537	3325	76.30
5.	Office (Ac	ccount Section)		2510	3325	75.49





Branch Name :-		INFORMATION TECHNOLOGY	Year :-	All	
Academic Year :-		2015-16	Semester :- Second		
Feedback taken on :-		11/02/2016			
Sr No.	Question	s	<u>Marks</u>	Out of	Percent %
1.	College Tr	cansport facility	628	1150	54.61
2.	Library facility		760	1150	66.09
3.	Canteen fa	acility	749	1150	65.13
4.	Office (St	udent Section)	731	1150	63.57
5.	Office (Account Section)		724	1150	62.96





Branch Name :- Academic Year :-		MECHANICAL ENGG. 2015-16		Year :- All Semester :- Second		
Feedback ta	aken on :- Questions	11/02/2016	Marks	Out of	Percent %	
1.	College Tr	ansport facility	1318	2195	60.05	
2.	2. Library facility		1556	2195	70.89	
3.	Canteen facility		1425	2195	64.92	
4.	Office (Student Section)		1594	2195	72.62	
5.	Office (Account Section)		1521	2195	69.29	

