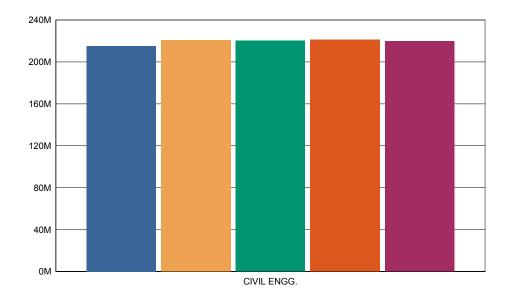
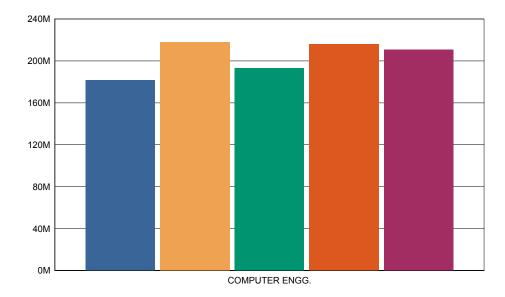


Branch Name :-		CIVIL ENGG.	Yea	r:- All	
Academic Year :-		2016-17	Sem	Semester :- First	
Feedback t	aken on :-	07/09/2016			
Sr No.	Questions	5	Marks	Out of	Percent %
1.	College Tr	ansport facility	1821	8420	21.63
2.	Library fa	cility	1866	8420	22.16
3.	Canteen fa	ncility	1862	8420	22.11
4.	Office (St	udent Section)	1873	8420	22.24
5.	Office ( Ac	ccount Section )	1859	8420	22.08



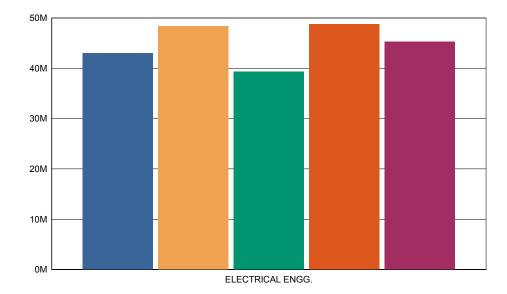


Branch Name :-		COMPUTER ENGG.	Year :-	All	
Academic Year :-		2016-17	Semest	Semester :- First	
Feedback taken on :-		07/09/2016			
Sr No.	Questions	8	<u>Marks</u>	Out of	Percent %
1.	College Tr	ansport facility	1536	2550	60.24
2.	Library fa	cility	1843	2550	72.27
3.	Canteen fa	acility	1632	2550	64.00
4.	Office ( St	udent Section)	1828	2550	71.69
5.	Office ( Ac	count Section )	1783	2550	69.92



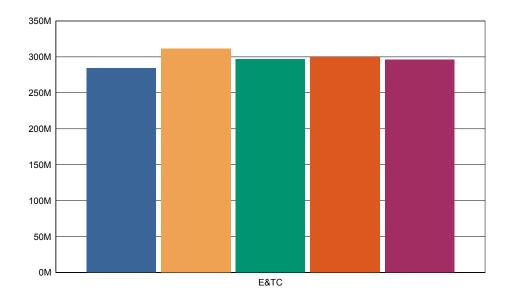


Branch Name :-		ELECTRICAL ENGG.	Year :-	All	
Academic Year :-		2016-17	Semest	Semester :- First	
Feedback t	aken on :-	07/09/2016			
Sr No.	Question	S	<u>Marks</u>	Out of	Percent %
1.	College T	ransport facility	364	515	70.68
2.	Library fa	ncility	409	515	79.42
3.	Canteen fa	acility	333	515	64.66
4.	Office (St	udent Section)	413	515	80.19
5.	Office (A	ccount Section )	383	515	74.37



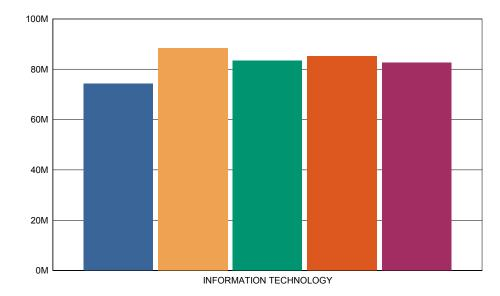


Branch Na	me :-	E&TC	Year	:- All	
Academic Year :-		2016-17	Seme	Semester :- First	
Feedback t	taken on :-	07/09/2016			
Sr No.	Question	S	<u>Marks</u>	Out of	Percent %
1.	College Tr	ansport facility	2407	3325	72.39
2.	Library fa	cility	2633	3325	79.19
3.	Canteen fa	acility	2513	3325	75.58
4.	Office (St	udent Section)	2537	3325	76.30
5.	Office ( Ad	ccount Section )	2503	3325	75.28





Branch Name :- Academic Year :- Feedback taken on :-		INFORMATION TECHNOLOGY	Year :-	· All	
		2016-17	Semest	Semester :- First	
		07/09/2016			
Sr No.	Question	8	<u>Marks</u>	Out of	Percent %
1.	College T	ransport facility	628	1150	54.61
2.	Library fa	acility	748	1150	65.04
3.	Canteen f	acility	706	1150	61.39
4.	Office ( St	tudent Section)	721	1150	62.70
5.	Office (A	ccount Section )	699	1150	60.78





Branch Name :- Academic Year :- Feedback taken on :-		MECHANICAL ENGG.	Year :-	Year :- All		
		2016-17	Semest	Semester :- First		
		07/09/2016				
Sr No.	Question	S	<u>Marks</u>	Out of	Percent %	
1.	College T	ransport facility	1278	2195	58.22	
2.	Library fa	acility	1522	2195	69.34	
3.	Canteen f	acility	1365	2195	62.19	
4.	Office (St	tudent Section)	1554	2195	70.80	
5.	Office (A	ccount Section )	1468	2195	66.88	

