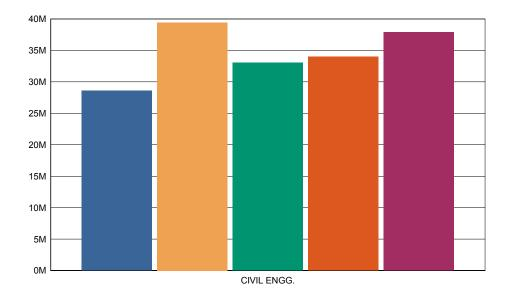
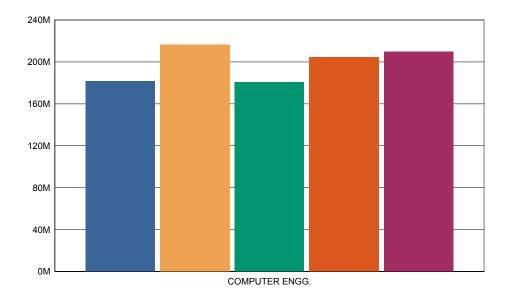


Branch Name :-		CIVIL ENGG.	y	lear :-	All	
Academic Year :-		2018-19	S	Semester :- First		
Feedback t	taken on :-	27/09/2018				
Sr No.	Question	S	Mar	<u>ks</u>	Out of	Percent %
1.	College Tr	ransport facility	23	57	535	44.30
2.	Library fa	ncility	32	:7	535	61.12
3.	Canteen fa	acility	27	4	535	51.21
4.	Office (St	udent Section)	28	32	535	52.71
5.	Office (Ad	ccount Section)	31	4	535	58.69



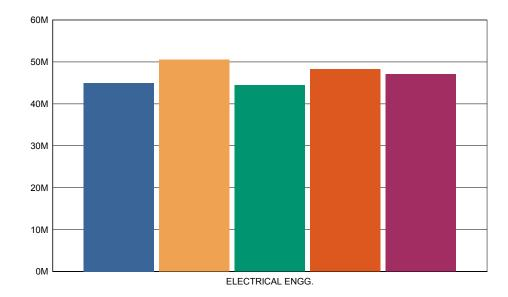


Branch Name :-		COMPUTER ENGG.	Year :-	All	
Academic Year :-		2018-19	Semest	Semester :- First	
Feedback taken on :-		27/09/2018			
Sr No.	Question	S	<u>Marks</u>	Out of	Percent %
1.	College Tr	cansport facility	1505	2450	61.43
2.	Library fa	cility	1796	2450	73.31
3.	Canteen fa	acility	1498	2450	61.14
4.	Office (St	udent Section)	1696	2450	69.22
5.	Office (Account Section)		1739	2450	70.98



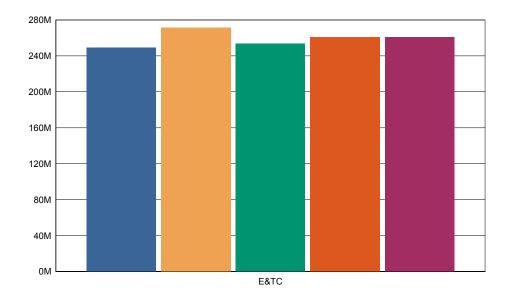


Branch Name :-		ELECTRICAL ENGG.	Year :-	All	
Academic Year :-		2018-19	Semest	Semester :- First	
Feedback taken on :-		27/09/2018			
Sr No.	Question	S	<u>Marks</u>	Out of	Percent %
1.	College Ti	ransport facility	373	525	71.05
2.	Library fa	cility	419	525	79.81
3.	Canteen fa	acility	369	525	70.29
4.	Office (St	udent Section)	400	525	76.19
5.	Office (Account Section)		390	525	74.29



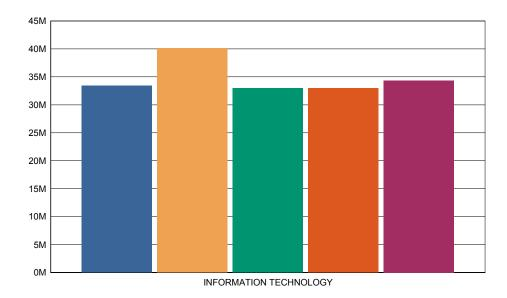


Branch Name :-		E&TC		Yea	r:- All	
Academic Year :-		2018-19		Sem	Semester :- First	
Feedback t	taken on :-	27/09/2018				
Sr No.	Question	8		<u>Marks</u>	Out of	Percent %
1.	College Tr	ransport facility		2064	2815	73.32
2.	Library facility		2252	2815	80.00	
3.	Canteen fa	acility		2102	2815	74.67
4.	Office (St	udent Section)		2161	2815	76.77
5.	Office (Account Section)		2165	2815	76.91	





Branch Name :- Academic Year :-		INFORMATION TECHNOLOGY	Year :-	All	
		2018-19	Semeste	Semester :- First	
Feedback	taken on :-	27/09/2018			
Sr No.	Question	S	<u>Marks</u>	Out of	Percent %
1.	College T	ransport facility	277	470	58.94
2.	Library fa	acility	333	470	70.85
3.	Canteen f	acility	273	470	58.09
4.	Office (St	tudent Section)	273	470	58.09
5.	Office (A	ccount Section)	285	470	60.64





Branch Name :- Academic Year :- Feedback taken on :-		MECHANICAL ENGG.	Year :-	· All	
		2018-19	Semest	Semester :- First	
		27/09/2018			
Sr No.	Question	8	<u>Marks</u>	Out of	Percent %
1.	College T	ransport facility	1863	4135	45.05
2.	Library fa	acility	2117	4135	51.20
3.	Canteen f	acility	1793	4135	43.36
4.	Office (St	tudent Section)	1970	4135	47.64
5.	Office (A	ccount Section)	2057	4135	49.75

